COMPASS

September 2022

//////

Midland Park Market Insights

Midland Park

SEPTEMBER 2022

UNDER CONTRACT

7 Total Properties

Sep 2021

\$594K \$598K Average Median Price Price

40% Increase From

-12% Decrease From Sep 2021

Change From Sep 2021

0%

9 Total Properties

UNITS SOLD

80% Increase From Sep 2021

9%

\$713K

Increase From

Sep 2021

Average Price

> 30% Increase From Sep 2021

\$750K

Median

Price

Property Statistics

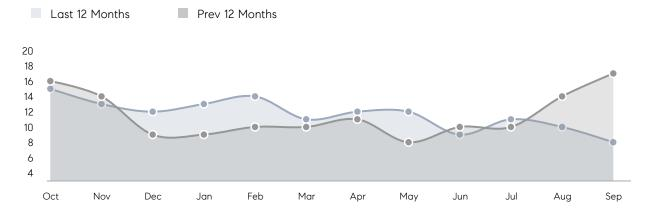
| | | Sep 2022 | Sep 2021 | % Change |
|----------------|--------------------|-----------|-----------|----------|
| Overall | AVERAGE DOM | 15 | 24 | -37% |
| | % OF ASKING PRICE | 105% | 104% | |
| | AVERAGE SOLD PRICE | \$713,994 | \$655,600 | 8.9% |
| | # OF CONTRACTS | 7 | 5 | 40.0% |
| | NEW LISTINGS | 5 | 8 | -37% |
| Houses | AVERAGE DOM | 15 | 24 | -37% |
| | % OF ASKING PRICE | 105% | 104% | |
| | AVERAGE SOLD PRICE | \$713,994 | \$655,600 | 9% |
| | # OF CONTRACTS | 7 | 5 | 40% |
| | NEW LISTINGS | 5 | 8 | -37% |
| Condo/Co-op/TH | AVERAGE DOM | - | - | - |
| | % OF ASKING PRICE | - | - | |
| | AVERAGE SOLD PRICE | - | - | - |
| | # OF CONTRACTS | 0 | 0 | 0% |
| | NEW LISTINGS | 0 | 0 | 0% |

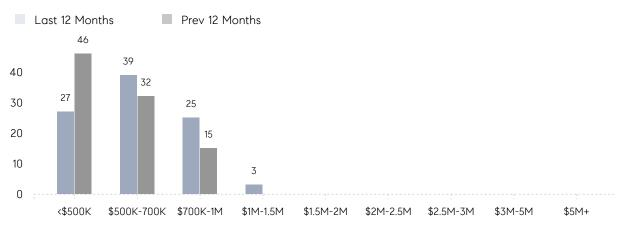
Compass New Jersey Monthly Market Insights

Midland Park

SEPTEMBER 2022

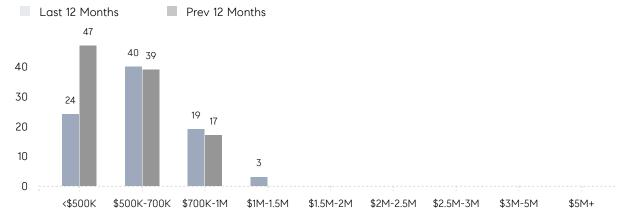
Monthly Inventory





Contracts By Price Range

Listings By Price Range



Compass New Jersey Market Report

COMPASS

 \sim \sim \sim \sim \sim / / / / / / / //// | | | | | / ------

Compass makes no representations or warranties, express or implied, with respect to future market conditions or prices of residential product at the time the subject property or any competitive property is complete and ready for occupancy or with respect to any report, study, finding, recommendation or other information provided by Compass herein. Moreover, no warranty, express or implied, is made or should be assumed regarding the accuracy, adequacy, completeness, legality, reliability, merchantability or fitness for a particular purpose of any information, in part or whole, contained herein. All material is presented with the understanding that Compass shall not be deemed to provide legal, accounting or other professional services. This is not intended to solicit the purchase or sale of any property. Any and all such warranties are hereby expressly disclaimed. Equal Housing Opportunity.

© Compass. All Rights Reserved. This information may not be copied, used or distributed without Compass' consent.